

Thursday, October 13, 2016

FX Themes/Strategy/Trading Ideas - Relatively soon?

- With the FOMC minutes reinforcing the view that the next rate hike remains imminent (December?), near term USD resilience is expected to persist despite measured comments from the Fed's Dudley on Wednesday. Risk appetite levels meanwhile remain fairly sanguine, with the FXSI (FX Sentiment Index) easing slightly within Risk-Neutral territory on Wednesday.
- The 05 Oct 16 idea to be tactically short EUR-USD (spot ref: 1.1222) hit its 1.1025 target on Wednesday. With the dollar still likely to flex higher in the near term, we extend our objective to 1.0830, trailing the stop 1.1125.
- With the latest blip higher in the **GBP-USD**, we take the opportunity to fade this move via a tactical short. With a spot ref at 1.2271 on Wednesday, we target an eventual fall to 1.1815 while placing a stop at 1.2505.
- Given the current wiliness to attach strength to the USD on the back of implied FOMC expectations, we feel that even the likes of the AUD may not be spared. From an AUD-USD spot ref of 0.7585 on Wednesday, we look for a 0.7385 objective, with a stop placed at 0.7690.

Asia - Net portfolio capital inflow update

- The net capital inflow situation for the region in aggregate continues to deteriorate on a short term horizon.
- Near term prospects for INR and IDR have weakened on the back of waning net inflow momentum.
- PHP weakness looking overdone on a short term horizon with net outflows continuing to moderate.
- The net inflow environment for KRW is perceived to be relatively stable with the currency deemed fairly valued within this metric.
- Net flows for the TWD remain very sparse, leaving the unit vulnerable to externally induced swings.
- Net inflows for the THB environment had been largely supportive although this would leave the local unit vulnerable to pullbacks on any potential negative headlines surrounding the monarchy.

Corporate FX & Structured Products Tel: 6349-1888 / 1881 Fixed Income & Structured Products Tel: 6349-1810

Investments & Structured Product Tel: 6349-1886

Interest Rate Derivatives Tel: 6349-1899

Treasury Research & Strategy
Tel: 6530-4887

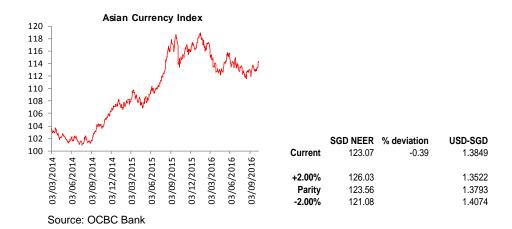
Emmanuel Ng

+65 6530 4073 ngcyemmanuel@ocbc.com



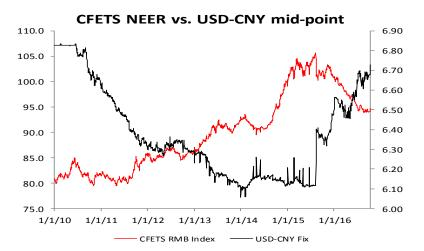
Asian FX

- In the current environment, expect the regional pairs to remain supported on dips and we note that amid the broad dollar's broad ascent in the month to date, the KRW, SGD, MYR, and THB have been relatively more responsive. Overall, we look for the ACI (Asian Currency Index) to continue to exhibit upside risks in the near term. Meanwhile, the BOK remained static at 1.25% this morning as expected.
- SGD NEER: On the eve of the MAS MPS, the SGD NEER is softer on the day (for the third consecutive session) at around -0.41% below its perceived parity (1.3793). In the wake of overnight price action in the broad dollar, NEER-implied USD-SGD thresholds are higher on the day with -0.50% estimated at 1.3863 and -1.00% at 1.3932.
- Elsewhere, USD-SGD is looking slightly overbought while our volatility indicators for the spot are beginning to warm up following the moves in recent sessions although we are by no means at elevated levels just yet. Barring externally induced volatility, USD-SGD may range trade a 1.3800-1.3900 range ahead of the MAS MPS.



CFETS RMB Index: This morning, the USD-CNY mid-point came in largely as expected at 6.7296 from 6.7258 on Wednesday. Essentially this bumps the CFETS RMB Index higher significantly to 94.71 from 94.39. Our view remains unchanged: Stability on the FX front (on an NEER basis) may remain a major consideration, plausibly in an attempt defuse market expectations of renewed depreciation pressures.





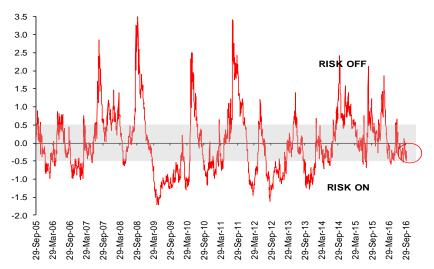
Source: OCBC Bank, Bloomberg

G7

- **EUR-USD** The EUR-USD continued to drip lower towards 1.1000 on Wednesday on a mixture of dollar resilience, dovish rhetoric from the ECB, and renewed chatter about the ECB's options for expanding/extending its asset purchase program. In the near term, the pair may remain contained within 1.0950-1.1070 and our bias would be to remain top heavy.
- **USD-JPY** Contrasting forces from USD support and any hints of risk aversion (China's disappointing trade data to provide today's excuse) may keep the USD-JPY trapped in a zone in the near term. Investors may collect into dips within 103.50 and 104.70.
- AUD-USD Disappointing China trade data reported this morning may encourage a test of the 100-day MA (0.7534) into 0.7500 before 0.7475. As noted previously, the aussie continues to run the risk of yielding to a firmer greenback given current market conditions.
- GBP-USD GBP-USD may continue to be subject to political headline risks as markets vacillate between a 'hard' and 'soft' Brexit. As noted previously, a 1.2000-1.2400 range may continue to prevail pending further swings in sentiment.



FX Sentiment Index



Source: OCBC Bank

				<u>1</u>	IM Co	<u>orrela</u>	<u>ition</u>	Matr	<u>ix</u>			
	DXY	USGG10	CNY	SPX	MSELCA	CRY	JPY	CL1	VIX	ITRXEX	CNH	EUR
DXY	1.000	-0.374	-0.289	0.409	0.517	0.240	0.537	0.313	-0.458	-0.462	-0.279	-0.949
CHF	0.879	-0.330	-0.568	0.604	0.623	0.584	0.636	0.643	-0.522	-0.658	-0.565	-0.968
JPY	0.537	-0.135	-0.823	0.460	0.272	0.541	1.000	0.483	-0.279	-0.681	-0.802	-0.638
SGD	0.339	-0.346	0.480	-0.307	-0.237	-0.558	-0.195	-0.568	0.344	0.269	0.607	-0.190
AUD	0.054	0.298	-0.478	0.694	0.621	0.833	0.153	0.804	-0.582	-0.630	-0.532	-0.245
PHP	-0.042	-0.266	0.129	-0.635	-0.650	-0.587	0.083	-0.442	0.646	0.593	0.135	0.090
IDR	-0.155	-0.110	-0.188	-0.370	-0.710	-0.208	0.342	-0.313	0.724	0.199	-0.061	0.100
TWD	-0.263	0.063	0.703	-0.490	-0.106	-0.626	-0.676	-0.656	0.228	0.407	0.659	0.375
GBP	-0.264	-0.275	-0.684	-0.049	-0.334	0.450	0.454	0.293	0.435	-0.238	-0.598	0.067
CAD	-0.270	0.095	0.972	-0.574	-0.382	-0.910	-0.763	-0.837	0.290	0.813	0.936	0.490
CNH	-0.279	0.107	0.957	-0.496	-0.450	-0.842	-0.802	-0.763	0.345	0.808	1.000	0.478
CNY	-0.289	0.208	1.000	-0.467	-0.338	-0.857	-0.823	-0.745	0.233	0.806	0.957	0.483
CCN12M	-0.319	0.066	0.784	-0.395	-0.273	-0.582	-0.801	-0.567	0.258	0.566	0.858	0.488
INR	-0.319	-0.111	-0.460	-0.126	-0.558	0.185	0.330	0.083	0.547	0.004	-0.302	0.182
THB	-0.330	-0.068	0.850	-0.728	-0.499	-0.854	-0.727	-0.849	0.520	0.788	0.879	0.529
KRW	-0.339	-0.098	0.462	-0.761	-0.846	-0.736	-0.319	-0.786	0.792	0.679	0.565	0.460
USGG10	-0.374	1.000	0.208	0.249	0.076	-0.022	-0.135	0.072	-0.285	0.057	0.107	0.366
MYR	-0.377	0.101	0.882	-0.527	-0.571	-0.854	-0.725	-0.734	0.442	0.892	0.875	0.527
NZD	-0.465	0.486	0.793	-0.068	-0.118	-0.434	-0.851	-0.328	-0.069	0.573	0.711	0.544
EUR	-0.949	0.366	0.483	-0.523	-0.574	-0.446	-0.638	-0.498	0.466	0.606	0.478	1.000

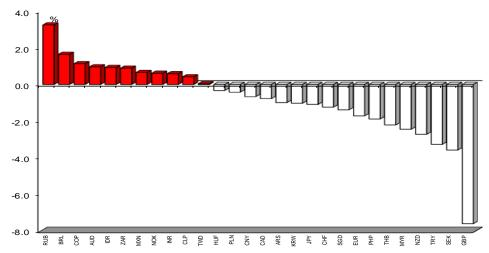
-0.949 Source: Bloomberg

Immediate technical support and resistance levels								
	S2	S1	Current	R1	R2			
EUR-USD	1.1000	1.1002	1.1029	1.1037	1.1100			
GBP-USD	1.2100	1.2127	1.2195	1.2200	1.2997			
AUD-USD	0.7493	0.7500	0.7535	0.7600	0.7603			
NZD-USD	0.7037	0.7040	0.7054	0.7100	0.7246			
USD-CAD	1.3195	1.3200	1.3281	1.3300	1.3313			
USD-JPY	101.88	103.00	103.68	104.00	104.64			
USD-SGD	1.3800	1.3838	1.3848	1.3867	1.3900			
EUR-SGD	1.5196	1.5200	1.5273	1.5284	1.5300			
JPY-SGD	1.3300	1.3325	1.3356	1.3400	1.3589			
GBP-SGD	1.6770	1.6800	1.6889	1.6900	1.7638			
AUD-SGD	1.0319	1.0400	1.0434	1.0500	1.0510			
Gold	1228.35	1249.50	1258.70	1261.84	1300.00			
Silver	17.24	17.50	17.58	17.60	19.10			
Crude	46.68	49.60	49.66	49.70	51.60			


Source: OCBC Bank








Source: Bloomberg



Source: OCBC Bank



Source: OCBC Bank



FX Trade Ideas

				. /\	I	<u></u>		
Inception		B/S	Currency	Spot	Target S	Stop/Trailing stop	Rationale	
TACTICAL								
25-Aug-16		В	USD-SGD	1.3527	1.4040	1.3645	Moderating net inflows in Asia, potential for broad USD uptick	
05-Oct-16		s	EUR-USD	1.1222	1.0830	1.1125	Fade ECB-taper talk, potential US resilience	
06-Oct-16		В	USD-JPY	103.48	106.95	101.70	Sensitivity to USD dynamics, yield differentials, sanguine risk	
07-Oct-16		В	USD-CAD	1.3256	1.3535	1.3115	Correlation breakdown between CAD and crude, USD support	
12-Oct-16		s	GBP-USD	1.2271	1.1815	1.2505	Fade GBP-USD upticks	
12-Oct-16		s	AUD-USD	0.7585	0.7385	0.7690	"Yield' mya be subjugated by dollar	
STRUCTURA	L							
18-Feb-16		В	EUR-USD	1.1137	1.1825	1.0790	Growing suspicion that the Fed will hesitate	
07-Mar-16		В	AUD-USD	0.7412	0.7955	0.7135	Potential risk appetite, abating global growth concerns, static Fed expectations	
04-Jul-16		s	USD-JPY	102.58	91.85	107.95	Yield differentials to wiegh on the pair, esp if Fed hesitates	
26-Jul-16		s	GBP-USD	1.3120	1.1555	1.3905	Macro pain of a potential Brexit	
RECENTLY C	CLOSED							
Inception	Close	B/S	Currency	Spot		Close	Rationale	P/L (%)
04-Aug-16	19-Sep-16	В	EUR-USD	1.1149		1.1157	Static Fed vs. ECB	-0.80
01-Sep-16	21-Sep-16	В	USD-JPY	103.33		100.90	Ahead of NFP numbers and BOJ MPC	-2.33
15-Sep-16	22-Sep-16	В	USD-CAD	1.3202		1.3030	Fading crude, soft macro outlook, ahead of FOMC	-1.36
25-Aug-16	29-Sep-16	В	GBP-USD	1.3210		1.3040	Moderating short term pessimism	-1.32
29-Sep-16	04-Oct-16	s	USD-JPY	101.65		101.77	Skepticism towards Fed/BOJ	-0.14
20.5 46	06.Oct.16	ь	AUD-USD	0.7695		0.7575	Position for sustained positive risk	-1.44
29-Sep-16	00-001-10		7.02 002	0.7003			appetite	2
04-Oct-16	07-Oct-16	s	GBP-USD	1.2814		1.2393	appetite Article 50 jitters coupled with pre- NFP USD resilience	3.52
						1.2393	Article 50 jitters coupled with pre-	
04-Oct-16	07-Oct-16	s	GBP-USD	1.2814			Article 50 jitters coupled with pre- NFP USD resilience USD expected to disappoint on the	3.52
	TACTICAL 25-Aug-16 05-Oct-16 06-Oct-16 12-Oct-16 12-Oct-16 12-Oct-16 3TRUCTURA 18-Feb-16 07-Mar-16 04-Jul-16 26-Jul-16 RECENTLY (Inception 04-Aug-16 15-Sep-16 25-Aug-16 29-Sep-16	TACTICAL 25-Aug-16 05-Oct-16 06-Oct-16 12-Oct-16 12-Oct-16 12-Oct-16 STRUCTURAL 18-Feb-16 07-Mar-16 04-Jul-16 26-Jul-16 RECENTLY CLOSED Inception Close 04-Aug-16 19-Sep-16 15-Sep-16 21-Sep-16 25-Aug-16 29-Sep-16 29-Sep-16 04-Oct-16	TACTICAL 25-Aug-16 B 05-Oct-16 S 06-Oct-16 B 07-Oct-16 S 12-Oct-16 S 12-Oct-16 S STRUCTURAL 18-Feb-16 B 07-Mar-16 B 04-Jul-16 S 26-Jul-16 S RECENTLY CLOSED Inception Close B/S 04-Aug-16 19-Sep-16 B 15-Sep-16 21-Sep-16 B 25-Aug-16 29-Sep-16 B 29-Sep-16 04-Oct-16 S	TACTICAL 25-Aug-16	TACTICAL	TACTICAL	Taception	TACTICAL

Source: OCBC Bank



This publication is solely for information purposes only and may not be published, circulated, reproduced or distributed in whole or in part to any other person without our prior written consent. This publication should not be construed as an offer or solicitation for the subscription, purchase or sale of the securities/instruments mentioned herein. Any forecast on the economy, stock market, bond market and economic trends of the markets provided is not necessarily indicative of the future or likely performance of the securities/instruments. Whilst the information contained herein has been compiled from sources believed to be reliable and we have taken all reasonable care to ensure that the information contained in this publication is not untrue or misleading at the time of publication, we cannot guarantee and we make no representation as to its accuracy or completeness, and you should not act on it without first independently verifying its contents. The securities/instruments mentioned in this publication may not be suitable for investment by all investors. Any opinion or estimate contained in this report is subject to change without notice. We have not given any consideration to and we have not made any investigation of the investment objectives, financial situation or particular needs of the recipient or any class of persons, and accordingly, no warranty whatsoever is given and no liability whatsoever is accepted for any loss arising whether directly or indirectly as a result of the recipient or any class of persons acting on such information or opinion or estimate. This publication may cover a wide range of topics and is not intended to be a comprehensive study or to provide any recommendation or advice on personal investing or financial planning. Accordingly, they should not be relied on or treated as a substitute for specific advice concerning individual situations. Please seek advice from a financial adviser regarding the suitability of any investment product taking into account your specific investment objectives, financial situation or particular needs before you make a commitment to purchase the investment product. OCBC and/or its related and affiliated corporations may at any time make markets in the securities/instruments mentioned in this publication and together with their respective directors and officers, may have or take positions in the securities/instruments mentioned in this publication and may be engaged in purchasing or selling the same for themselves or their clients, and may also perform or seek to perform broking and other investment or securities-related services for the corporations whose securities are mentioned in this publication as well as other parties generally.

Co.Reg.no.:193200032W